Erasmus University Library

How to use the Educational Resource Repository

Heather Boet-Foley | University Library February 13th, 2025



Educational Resource Repository







Alerts



Integration in Canvas Modules / Pages



Adding structure



Adding new materials to the repository



First time using the repository

Activating the repository in Canvas



Activating the repository #1

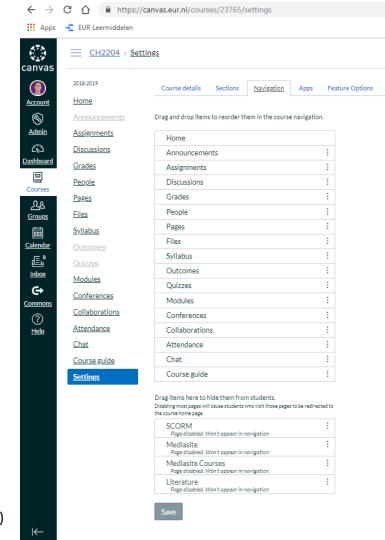
- Go to <u>canvas.eur.nl</u>
- Click on the symbol of Erasmus University.
- Use your Erna-ID to login.
- Go to your course.





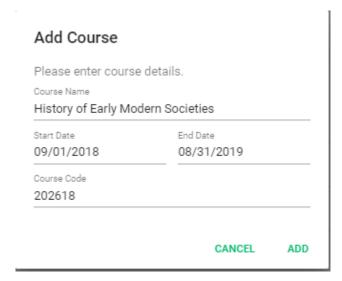
Activating the repository #2


- Go to Settings.
- Go to Navigation.
- Note the 'Literature' button on the lower half of the page.
- Drag 'Literature' button to the upper half of the page so that it will appear in your course navigation menu.
- Click 'Save'.



First time using the Repository #1

- Go to Literature in the course menu.
- A pop-up with course details appears.
 The data source = OSIRIS.
- Please click 'ADD'

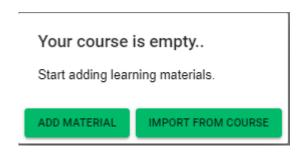






First time using the Repository #2

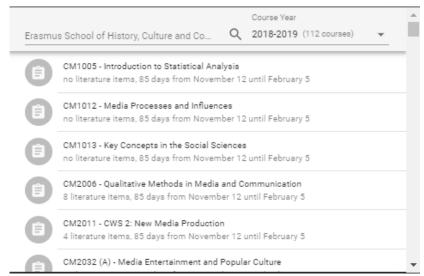
A dialog will pop-up



- If the repository was used in a previous academic year, please select 'IMPORT FROM COURSE'
- If the repository is being used for the first time in the course, please select 'ADD MATERIAL'

Import course materials from a previous academic year

- An item will pop-up.
- Please select the previous course year and look up and select the course.
 NB. If you don't see the course listed in that year, try the year before that.





- 1. Using a DOI.
- 2. Using a link.
- 3. Using 'drag & drop' to upload PDF files.
- 4. Costs involved?
- 5. Deleting items.



Adding new materials to the repository



Adding new materials Using a DOI #1

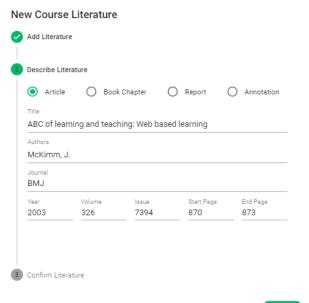
Just enter the DOI at the indicated line.

Add Literatur					
Article DOI 10.1136%2F	-bmj.326.73	94.870			
Website Lin	k				
File Upload					
	DRAG AN	ND DROP A PDF F	ILE HERE OR CL	ICK	
		۵			
Describe Liter	ature				



Adding new materials Using a DOI #2

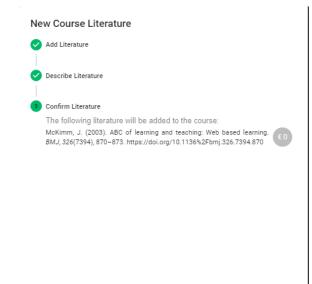
- Metadata is retrieved from Crossref.
- Please click 'NEXT'.





Using a DOI #3

- Confirm the added literature.
- Check if any costs are involved.
- Click 'FINISH' to upload the resource to the repository.





Using a link #1

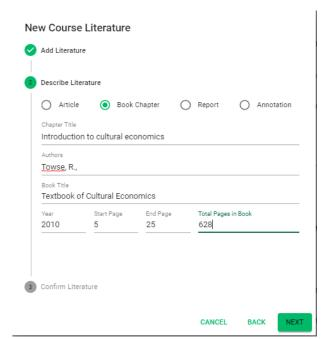
Just enter the link at the indicated line.

New Course Literature Add Literature Article DOI Website Link https://www.cambridge.org/core/books/textbook-of-cultural-economics File Upload DRAG AND DROP A PDF FILE HERE OR CLICK Describe Literature Confirm Literature



Using a link #2

- Select a category and enter some details.
- Click 'NEXT'.





Using a link #3

- Confirm the added literature.
- Check if any costs are involved.
- Click 'FINISH' to upload the resource to the repository.





Adding new materials Drag & drop #1

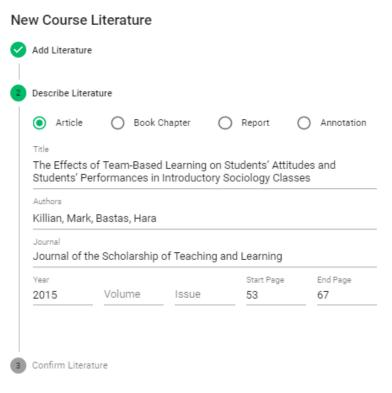
- Locate the PDF file you'd like to upload.
- Drag the file to the gray area.
- The software checks the file for a DOI.
 If a DOI is present, the software will register the DOI and retrieve the metadata from Crossref.
- Click 'NEXT'.

New Course Literature



Drag & drop #2

- Metadata is retrieved from Crossref.
- If necessary, add details to the description.
- Click 'NEXT'



NEXT

Drag & drop #3

- Confirm the added literature.
- Check if any costs are involved.
- Click 'FINISH' to upload the resource to the repository.

New Course Literature

- Add Literature
- Describe Literature
- Confirm Literature

The following literature will be added to the course:

Killian, Mark, Bastas, Hara. (2015). The Effects of Team-Based Learning on Students' Attitudes and Students' Performances in Introductory Sociology Classes. Journal of the Scholarship of Teaching and Learning, 53-67. https://doi.org/10.14434/josotl.v15i3.12960



CANCEL

Costs involved?

- Check if your faculty has a zero cost policy!
- So, if you see a royalty costs indication as shown on the right, please select / provide a reason for exemption.
- If you are still obligated to pay copyrights, please cancel uploading and select an alternative resource such as an Open Access article.

Add Literature Describe Literature Confirm Literature The following literature will be added to the course: Bershin, J.,. (2004). Blended learning. The Blended Learning. Royalty Costs To use this material in a course, an ammount of € 12.35 has to be paid per student enrolled in the course. Possible Exceptions are: The material is published in Open Access I am author of the work and full owner of the copyright. Another reason To continue, please confirm: I declare that the information provided is true and correct to the best of my knowledge, and understand that adding this material can incur significant costs. LEARN MORE

New Course Literature

Edit description

- In the resource list you see three dots on the right.
- Click the dots and select 'Edit' to edit the description of a resource.
- When finished click 'UPDATE'



Add comment

- In the resource list you see three dots on the right.
- Click the dots and select 'Add Comment'
- When finished click 'UPDATE'



Deleting

Modules

Conferences

Attendance

Course guide

Literature

Settings

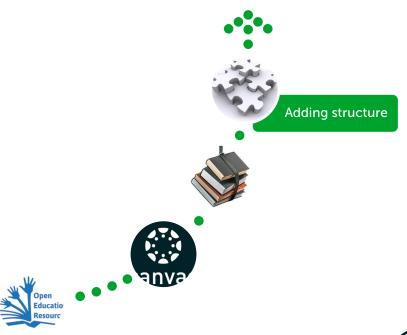
Chat

- In the resource list you see three dots on the right.
- Click the dots and an item menu will appear.
- To remove a resource simply click on 'Remove'.

Be careful, ... once deleted you cannot undo!



- Modules (/headings).
- Moving resources.

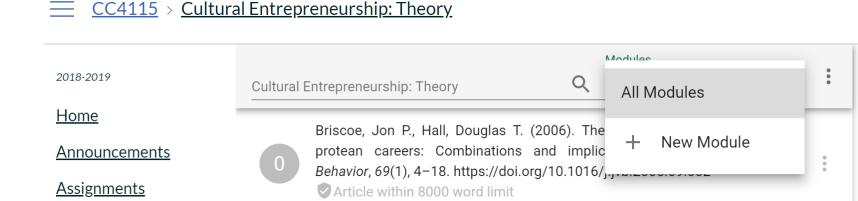




Modules / headings

Modules -or headings- are used to add structure. You can group required readings into repository module lists. For instance, Week 1, Week 2, Week 3 [...] In the top right corner of the resource list, you see 'Modules'.

- Please click on the triangle next to 'Modules' and a menu will appear.
- Please click 'New Module'.



Modules

Please enter the name for the module and click 'NEW'.
 The module will appear at the bottom of your resource list.
 Move the item as explained at 'Adding structure / Moving items'.

New Module

Divide your course literature into modules. This makes it easier for students to find the correct literature.

Module Name

CANCEL

NEW



Article within 50 page limit

Modules

	Week 1
0	Briscoe, Jon P., Hall, Douglas T. (2006). The interplay of boundaryless and protean careers: Combinations and implications. <i>Journal of Vocational Behavior</i> , 69(1), 4–18. https://doi.org/10.1016/j.jvb.2005.09.002 ② Article within 8000 word limit
0	Campbell, Peter. (2011). Creative industries in a European Capital of Culture. International Journal of Cultural Policy, 17(5), 510–522. https://doi.org/10.543461
	Week 2
0	Clare, Karenjit. (2013). The essential role of place within the creative industries: Boundaries, networks and play. Cities, 34, 52-57. https://doi.org/10.1016/j.cities.2012.05.009
0	Drake, Graham. (2003). 'This place gives me space': place and creativity in the creative industries. Geoforum, 34(4), 511-524. https://doi.org/10.1016/S0016-7185(03)00029-0 External URL
	Week 3
_	Douglas, E. J., & Shepherd, D. A., (2002). Self-employment as a career choice: Attitudes, entrepreneurial intentions, and utility maximization. Entrepreneurship theory and

Moving items

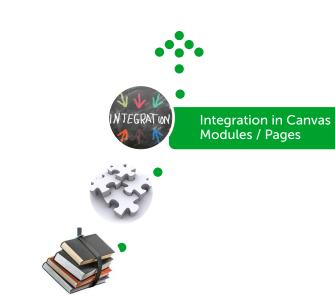
- In the resource list you notice the three dots on the right.
- Click the dots and an item menu will appear.
- To move the item select 'Change Position'.
- Move the item up or down using the arrows.



Integration in Canvas modules / pages

How to add repository reading list modules

- to a Canvas module
- to a Canvas page



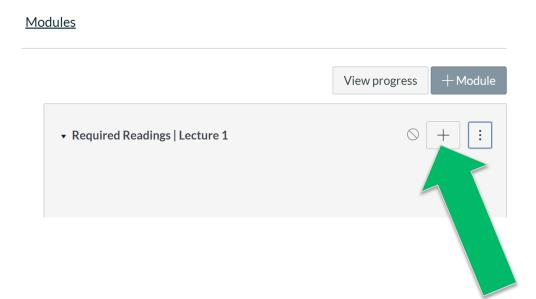




• To create a new Canvas module, go to 'Modules' in the course navigation. Create a new Canvas module by clicking '+Module'.

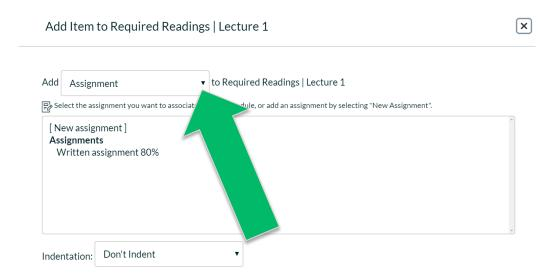
MINLDE-03 > Modules Give it a name. For instance... Required readings | Lecture 1 2018-2019 View progress + Module Home It will look like the image below. Announcements Modules View progress \pm Module ▼ Required Readings | Lecture 1

• In order to integrate the repository reading list module for a specific week, class or lecture ... please click on the '+'.



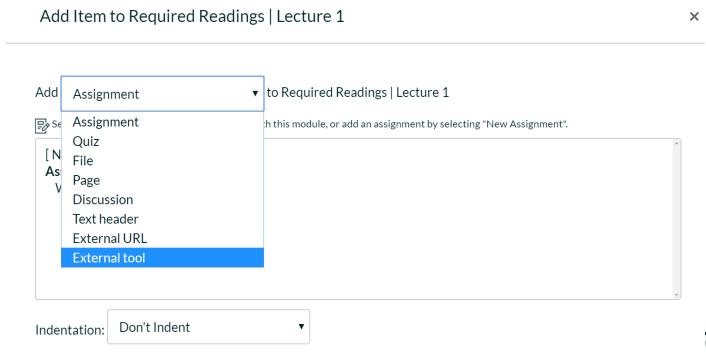


• The next step is to click on the triangle to the right of assignment. This opens a drop-down menu of *Module Item* options.



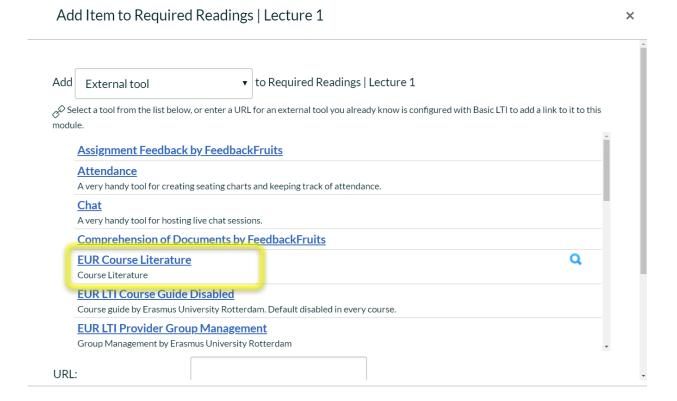


Please select 'External tool'.



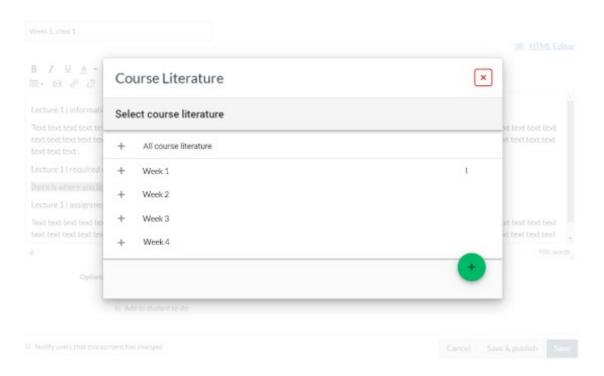


Please select 'EUR Course Literature'.



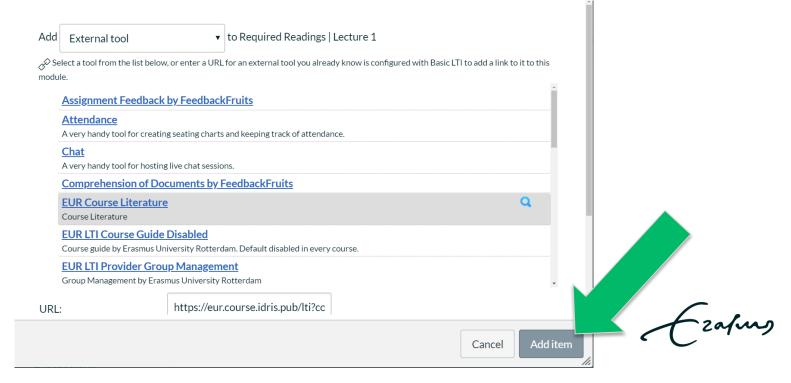


Please select the specific repository module you would like to integrate.





Click 'Add Item' to add the selected repository reading list module to your Canvas module. Click 'Save' to finish.

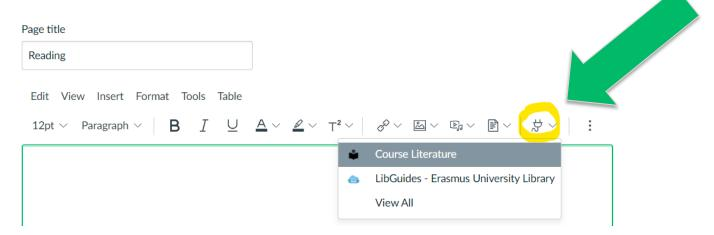


• In order to integrate a repository reading list module in your Canvas page please click on 'Edit'. You will see something like this.

/eek 1, class 1
□ HTMLEdit
B I U A ▼ A ▼ I E E E I I I I X X
ecture 1 information
ext text text text text text text text
ecture 1 required readings
here is where you integrate the specific 'module' literature lecture 1]
ecture 1 assignment
ext text text text text text text text
166 word
Options Can edit this page role selection
Only teachers •
□ Add to student to-do
Notify users that this content has changed Cancel Save & publish Save

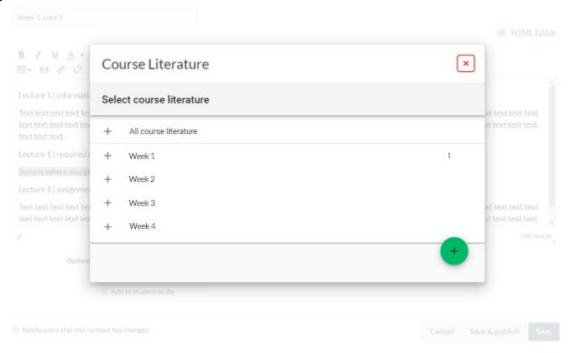


 Please click on the 'Plug-in' icon (=External Tool) and select 'Course Literature'.





 Please select the repository reading list module you would like to integrate.





- The literature has been added.
- Please click 'Save' at the bottom of your page and job well done.





Alerts

An alert will pop-up if:

- your PDF-file cannot be read* by our software.
- you are using more than 40 pages or 20% of the total work.
 Please select another resource.
 For instance, an Open Access article ...

*Solve <u>Unknown count of words</u>

- by converting the PDF in Adobe Acrobat to an OCR version
- or by re-scanning the resource/ book chapter



Week 2 - college 3 Syllabus test. (2019). chapter 1. Broken Book. ▲ Unknown count of words Killian, Mark, Bastas, Hara. (2015). The Effects of Team-Based Modules Introductory Sociology Classes. https://doi.org/10.14434/josotl.v15i3.12960 Literature Article within 8000 word limit Attendance test (2019) Chapter 2 Broken Book ▲ Unknown count of words Nazarenko, Alla L. (2014). Information Technologies in Educa-Procedia - Social and Behavioral Sciences, 154, 53-56, https://doi. Settings Article within 8000 word limit Josh Bersin. (2004). Design. The Blended Learning. ▲ Exceeded maximum of 90 pages from this book



Unknown count of words

The PDF file can not be read by the software. Please convert to an OCR version (text recognition). In order to do this, please follow the next steps:

- Step 1: Check if you have the correct software Adobe Acrobat DC/ Pro.
- Step 2: Open Client Center on your computer.
- Step 3: Install Adobe Acrobat DC or Adobe Acrobat Pro.
 - Please note: Adobe Reader version will NOT do!
- Step 4: Select the file in windows explorer (don't open yet)
- Step 5: Right mouse click
- Step 6: Choose 'Edit with Adobe Acrobat DC'
 The file is now being converted to an OCR version.
- Step 7: Save this file (give it a new file name).
- Step 8: Upload it to the Education Resource Repository.



Educational Resource Repository

















Zero cost policy

- Many Erasmus Schools who use the Educational Resource Repository in Canvas have a zero cost policy.
- This means additional copyright costs are not allowed.
 If the software indicates additional costs are involved, please select alternative literature, for instance an Open Access article.



Contact

- For general questions about the ERR and first line support please contact your faculty's key user
- For other questions and training in the use of the EUR Course Literature tool (aka Literature button) in Canvas, please contact Heather Boet-Foley at the University Library

E: heather.foley@eur.nl

T: +31 (0)6 4014 7390

Questions regarding copyright?
 Please view the information at the <u>Copyright Information Point</u>
 or send an e-mail to <u>copyright@eur.nl</u>